Supporting the Cyber Analytic Process using Visual History on Large Displays

Ankit Singh, Alex Endert, Christopher Andrews, Lauren Bradel, Robert Kincaid, Chris North

Virginia Tech

Agilent Laboratories

Overview

- Cyber Analytic Process
 - Benefits provide by large displays
- Visual History Design and Prototype
- Lessons Learned, Future Work

Large, High-Resolution Displays

- Personal Workspace
- Single Workstation
- Familiar OS, tools, ...
- Provides additional size, resolution to support analysts



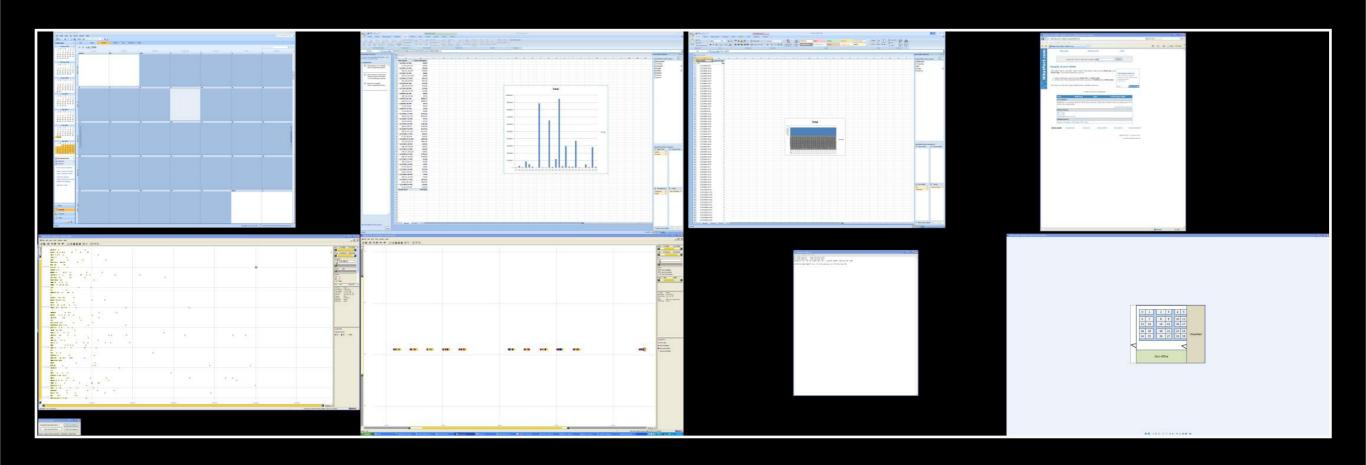
Cyber Analytic Process

- Interviewed 8
 professional cyber
 analysts
- Observed 4 analysts analyze the 2009 VAST Challenge Dataset
 - Simulated Network
 Flows and Employee
 Building Access logs



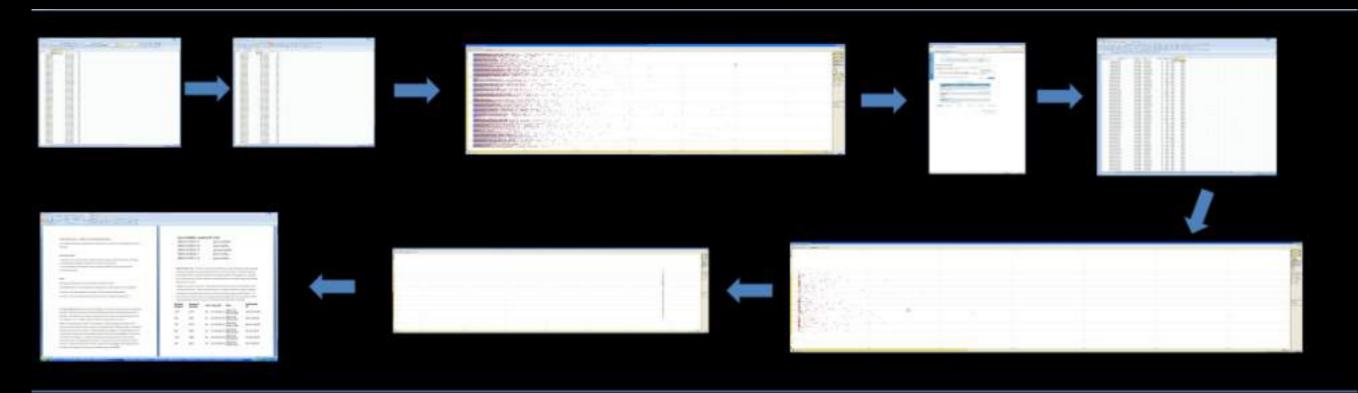
Cyber Analytic Process

- Multiple data sources
- Multiple tools/windows
- Extensive Excel usage



Cyber Analytic Process

- Versioning of files based on hypotheses
 - E.g., vI.I, vI.2, v2.I, ...
 - Reasons: save the data, save the view
- Difficult to re-create process to support findings at time of creating report



Challenge

 How to design workspaces to support the complex cyber analytic process?

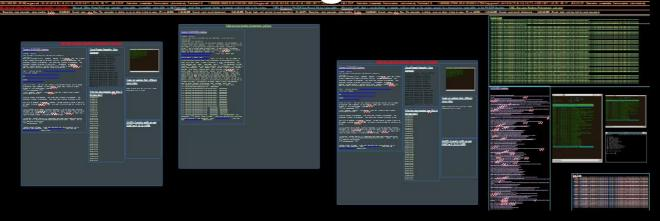
More Resolution and Size




De-Aggregation of Data



Case Management



Process History




from Fink, G., North, C., Endert, A. and Rose, S. Visualizing Cyber Security: Usable Workspaces. VizSec, 2009.

Visual History: Design

Branching

Multiple
Windows, File
Versions

Process Traceability



Visual History: Design

9

Send to Spreadsheet

provenance xml

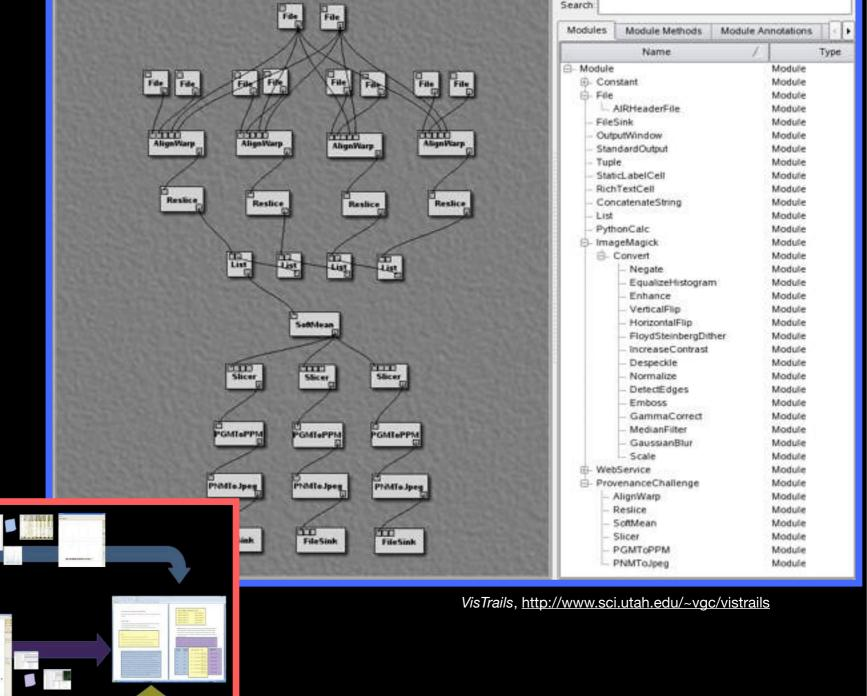
VisTrails - Vistrail Builder

provenance.xml - pipeline 2

Elle Remote exist View Help

Visualization of workflow

Process integrated in workspace



Visualization Name: pipeline 2

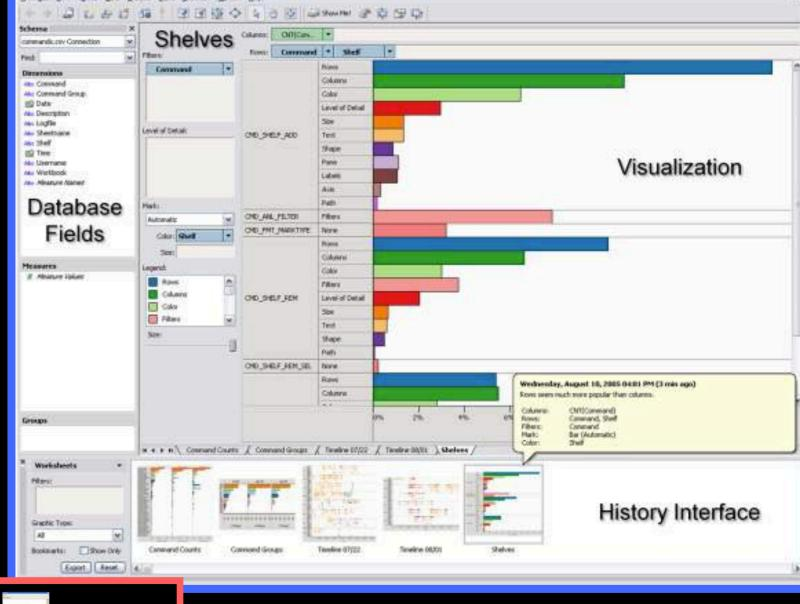
Refine

Change

Visual History: Design

History stored away in thumbnails

Process integrated in workspace





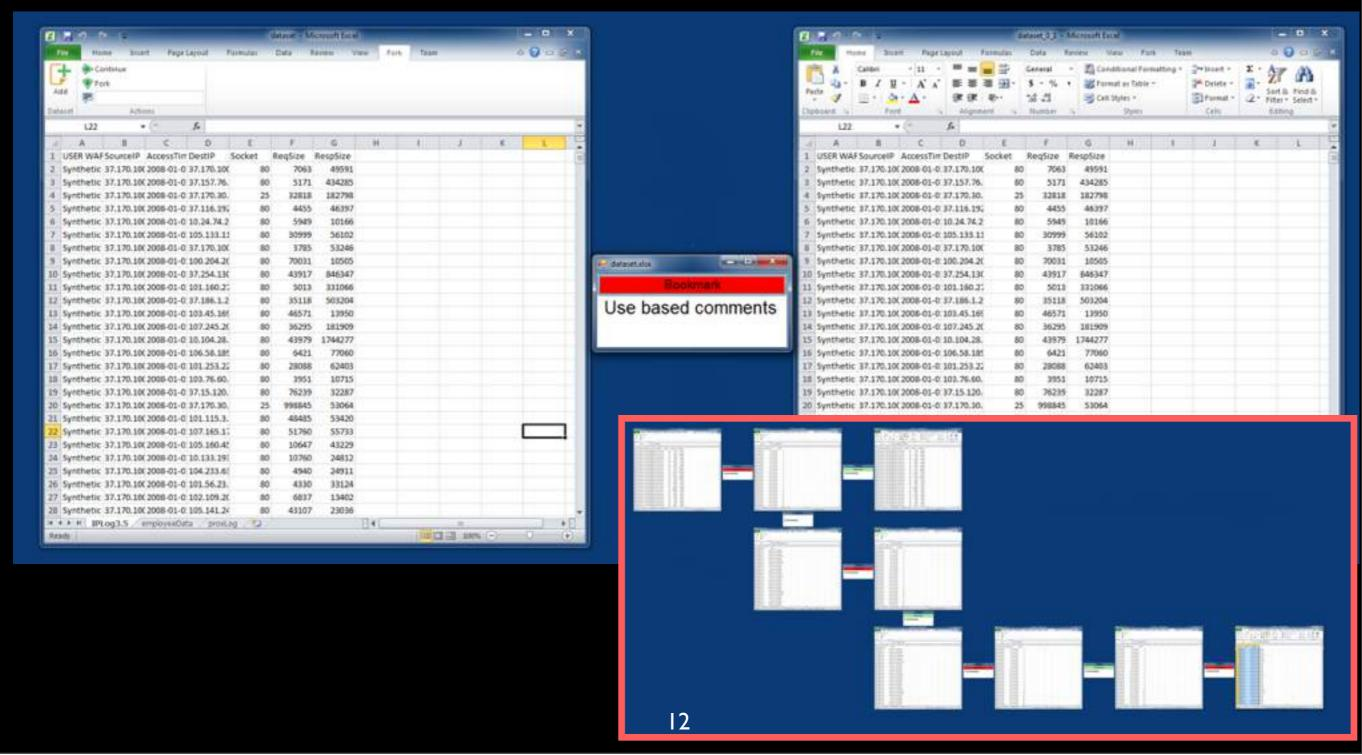
Tableau, image from http://hci.stanford.edu/jheer/files/jheer-thesis.pdf

X.	, ⊌	(x -	₹						dataset - N	licrosoft Ex	cel					Ŀ	- [1	X
Fi	le l	lome	Inser	t	Page	Layou	t F	ormulas	Data	Review	View	Fork	Team			۵	3	<u> </u>	×
G		Continue																	
Ad	d 🗐																		
Data	set	Actions																	
	L2	2	*	(0)		f_x													~
4	Α		В	(С		D	Е	F	G	Н		- 1	J	K		l		
1	USER W	AF Sou	rceIP	Acce	ssTim	Dest	IP.	Socket	ReqSize	RespSize	2								
2	Synthet	ic 37.1	70.100	2008	-01-0	37.1	70.100	80	7063	4959	1								
3	Synthet	ic 37.1	70.100	2008	-01-0	37.1	57.76.	80	5171	43428	5								
4	Synthet	ic 37.1	70.100	2008	-01-0	37.1	70.30.	25	32818	18279	8								
5	Synthet	ic 37.1	70.100	2008	-01-0	37.1	16.192	80	4455	4639	7								
6	Synthet	ic 37.1	70.100	2008	-01-0	10.2	4.74.2	80	5949	1016	i6								
7	Synthet	ic 37.1	70.100	2008	-01-0	105.	133.11	80	30999	5610	12								
8	Synthet	ic 37.1	70.100	2008	-01-0	37.1	70.100	80	3785	5324	ŀ 6								
9	Synthet	ic 37.1	70.100	2008	-01-0	100.	204.20	80	70031	1050	15								
10	Synthet	ic 37.1	70.100	2008	-01-0	37.2	54.130	80	43917	84634	17								
11	Synthet	ic 37.1	70.100	2008	-01-0 :	101.	160.27	80	5013	33106	i6								
12	Synthet	ic 37.1	70.100	2008	-01-0 :	37.1	86.1.2	80	35118	50320	14								
13	Synthet	ic 37.1	70.100	2008	-01-0 :	103.	45.169	80	46571	1395	0								
14	Synthet	ic 37.1	70.100	2008	-01-0	107.	245.20	80	36295	18190	19								
15	Synthet	ic 37.1	70.100	2008	-01-0	10.1	04.28.	80	43979	174427	77								
16	Synthet	ic 37.1	70.100	2008	-01-0	106.	58.189	80	6421	7706	i0								
17	Synthet	ic 37.1	70.100	2008	-01-0	101.	253.22	80	28088	6240	13								
18	Synthet	ic 37.1	70.100	2008	-01-0	103.	76.60.	80	3951	1071	.5								
19	Synthet	ic 37.1	70.100	2008	-01-0	37.1	5.120.	80	76239	3228	37								
20	Synthet	ic 37.1	70.100	2008	-01-0	37.1	70.30.	25	998845	5306	i 4								
	Synthet								48485	5342	20								
	, Synthet																		1
	, Synthet																		•
	Synthet																		

Branching

Multiple Windows, File Versions

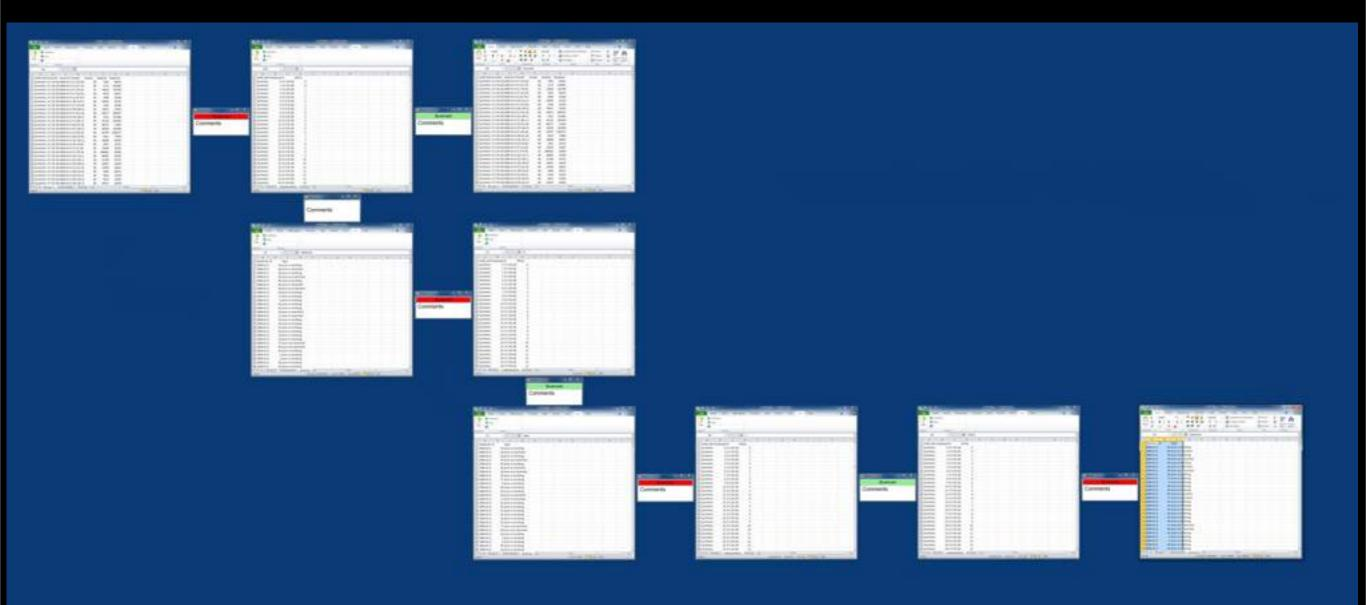
Process Traceability



Branching

Multiple Windows, File Versions


Process Traceability



Visual History: Use Case



- 2009 VAST Challenge Dataset
 - Simulated Network Flows and Employee Building Access logs




Explore features in realistic scenario

Branching

Multiple Windows, File Versions

Process Traceability



Use Case: Lessons Learned

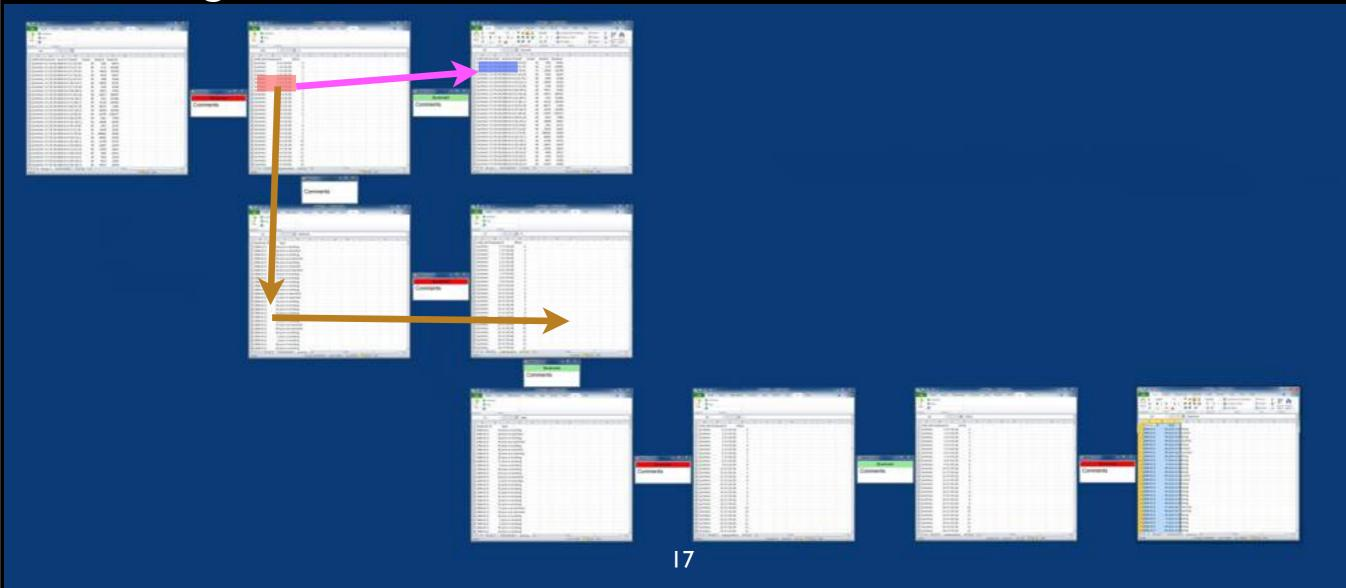
- Propagating Changes vs. Branching new version
 - Brushing & Linking through Process

- Automatic vs. Manual Layout of History
 - When to fork, branch?
 - Running out of space?

Propagating vs. Forking

Visual History maintains process actively in the workspace.

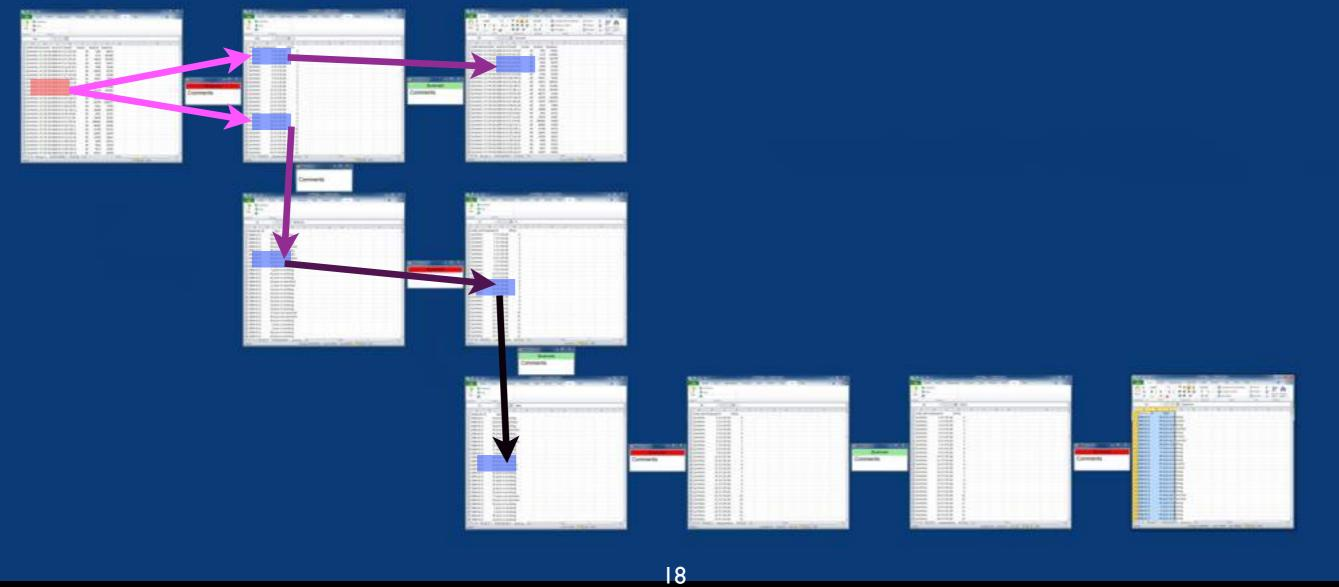
How to adjust workspace when previous states are changed?



Brushing & Linking through Process


Visual History maintains process actively in the workspace.

How to highlight impacted downstream data?



Automatic vs. Manual Layout

- Balancing automatic branching with user-defined positioning of windows
- How to handle display space limitations?
- Scalability of branching



Future Work

- Evaluate design decisions from lessons learned
 - Implementation

- Formal user study evaluation
 - How does keeping the history current impact the dynamic analytic process of the user?

Conclusions

- Cyber Analytic Workspaces can support the process of the analyst
 - Combining algorithmic aids (e.g., sniffers, filters, alerts, ...) with human intuition
- With Visual History, we merge traditional "history" with "process"
- Visual History focuses on the importance of the user process as well as the solution

Conclusions

- Cyber Analytic Workspaces can support the process of the analyst
 - Combining algorithmic aids (e.g., sniffers, filters, alerts, ...) with human intuition
- With Visual History, we merge traditional "history" with "process"
- Visual History focuses on the importance of the user process as well as the solution

